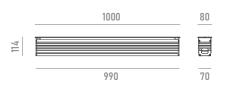


| Project: | Date: |
|----------|-------|
| | |

PRODUCT DATASHEET

Last information update: May 2023


















Wiring

Power/DMX input cable MALE connector 500mm

Power/DMX output cable FEMALE connector 500mm



DAN 2.0

1917W48

Inground linear LED wallwasher for outdoor applications

Technical Features

Power 48W

Input voltage DC24V (constant voltage)

Insulation class III

Delivered flux 1,920 lm ±10%

Light distribution type symmetrical / elliptical

Beam angle 20°, 45°, 60° / 15°x25°, 15°x60°

Light colour / CCT RGBW CRI -

Source type LED (4-IN-1)

LED number 24 MacAdam step -

Power supply Not included
Control DMX512
Protection index IP67
Impact resistance IK10
Walk over yes
Drive over yes

Lifetime 50,000 hours Ta=25°C

Construction

Aluminum body and recessed box, tempered glass cover, stainless steel trim, polycarbonate optical lenses.

Temperature Limits

Ambient operating temperature from -20°C to $+50^{\circ}\text{C}$ Storage temperature from -40°C to $+70^{\circ}\text{C}$

Installation


Ground recessed with recessed box.

Finish Colours

Stainless steel (for trim) as standard colour. RAL colours on request.

DAN 2.0 1917W48 PRODUCT DATASHEET

Optional Accessories



Ordering Information example: 1917W48.0020.4130K.01+A1 1917W48 · product beam angle light colour / CCT finish colour accessory DAN 2.0 1000MM 0020 20° 4130K RGB+3000K stainless steel honeycomb **A1** 48W 0045 45° 4140K RGB+4000K **A2** anti-slip glass 0060 60° LC6 leader cable 1525 15°x25° EC₆ extension cable 1560 15°x60°

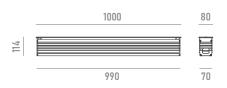


| Project: | Date: |
|----------|-------|
| | |

PRODUCT DATASHEET

Last information update: May 2023

















Wiring

Power input cable OPEN END 500mm DMX input cable MALE connector 500mm DMX output cable FEMALE connector 500mm





DAN 2.0

1917W48(220V)

Inground linear LED wallwasher for outdoor applications

Technical Features

Power 48W Input voltage AC100-240V

Insulation class

Delivered flux 1.920 lm ±10%

Light distribution type symmetrical / elliptical Beam angle 20°, 45°, 60° / 15°x25°, 15°x60°

Light colour / CCT **RGBW** CRI

Source type LED (4-IN-1)

LED number 24 MacAdam step Power supply built-in Control DMX512

Protection index IP67 Impact resistance IK10 Walk over yes Drive over yes

Lifetime 50,000 hours Ta=25°C

Construction

Aluminum body and recessed box, tempered glass cover, stainless steel trim, polycarbonate optical lenses.

Temperature Limits

from -20°C to +50°C Ambient operating temperature Storage temperature from -40°C to +70°C

Installation

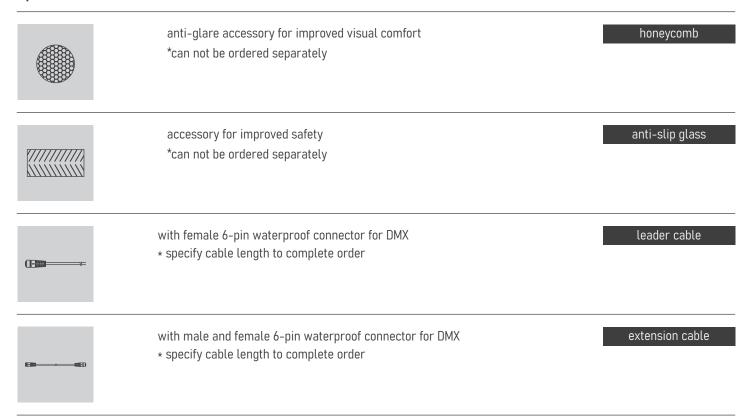
Ground recessed with recessed box.

Finish Colours

Stainless steel (for trim) as standard colour. RAL colours on request.

DAN 2.0 1917W48(220V) PRODUCT DATASHEET

Optional Accessories



Ordering Information

example: 1917W48(220V).0020.4130K.01+A1 1917W48(220V) · product beam angle light colour / CCT finish colour accessory DAN 2.0 1000MM 0020 20° 4130K RGB+3000K stainless steel honeycomb **A1** 48W 0045 45° 4140K RGB+4000K anti-slip glass **A2**

0060

1525

1560

60°

15°x25°

15°x60°

LC4

EC4

leader cable

extension cable