JAOU®

Project:


Date:

PRODUCT DATASHEET

Last information update: May 2023

1913W30(0.5)



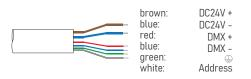






Wiring

Power/DMX input cable MALE connector 500mm Power/DMX output cable FEMALE connector 500mm



DAN 2.0

Inground linear LED wallwasher for outdoor applications

Technical Features

Power	30W
Input voltage	DC24V (constant voltage)
Insulation class	
Delivered flux	1,200 lm ±10%
Light distribution type	symmetrical / elliptical
Beam angle	20°, 30°, / 10°x30°, 10°x60°
Light colour / CCT	RGBW
CRI	-
Source type	LED (4-IN-1)
LED number	10
MacAdam step	-
Power supply	Not included
Control	DMX512
Protection index	IP67
Impact resistance	IK10
Walk over	yes
Drive over	yes
Lifetime	50,000 hours Ta=25°C

Construction

Aluminum body and recessed box, tempered glass cover, stainless steel trim, polycarbonate optical lenses.

Temperature Limits

Ambient operating temperature Storage temperature from -20°C to +50°C from -40°C to +70°C

Installation

Ground recessed with recessed box.

Finish Colours

Stainless steel (for trim) as standard colour. RAL colours on request.

Optional Accessories

	anti-glare accessory for improved visual comfort *can not be ordered separately	honeycomb
	accessory for improved safety *can not be ordered separately	anti-slip glass
(]-1000 -100	with female 6-pin waterproof connector for DMX * specify cable length to complete order	leader cable
	with male and female 6-pin waterproof connector for DMX * specify cable length to complete order	extension cable

Ordering Information					example: 1913W30(0.5).0020.4130K.01+			5).0020.4130K.01+A1	
1913W30(0.5) ·	•	·		+					
product	beam	beam angle		light colour / CCT		finish colour		accessory	
DAN 2.0 500MM	0020	20°	4130K	RGB+3000K	01	stainless steel	A1	honeycomb	
30W	0030	30°	4140K	RGB+4000K			A2	anti-slip glass	
	1030	10°x30°					LC6	leader cable	
	1060	10°x60°					EC6	extension cable	

JAOU®

Project:

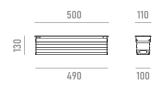
Date:

PRODUCT DATASHEET

Last information update: May 2023

1913W30(0.5)(220V)



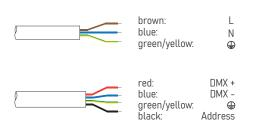






Wiring

Power input cable OPEN END 500mm DMX input cable MALE connector 500mm DMX output cable FEMALE connector 500mm



DAN 2.0

Inground linear LED wallwasher for outdoor applications

Technical Features

Power	30W
Input voltage	AC100-240V
Insulation class	
Delivered flux	1,200 lm ±10%
Light distribution type	symmetrical / elliptical
Beam angle	20°, 30°, / 10°x30°, 10°x60°
Light colour / CCT	RGBW
CRI	-
Source type	LED (4-IN-1)
LED number	10
MacAdam step	-
Power supply	built-in
Control	DMX512
Protection index	IP67
Impact resistance	IK10
Walk over	yes
Drive over	yes
Lifetime	50,000 hours Ta=25°C

Construction

Aluminum body and recessed box, tempered glass cover, stainless steel trim, polycarbonate optical lenses.

Temperature Limits

Ambient operating temperature Storage temperature from -20°C to +50°C from -40°C to +70°C

Installation

Ground recessed with recessed box.

Finish Colours

Stainless steel (for trim) as standard colour. RAL colours on request.

Optional Accessories

	anti-glare accessory for improved visual comfort *can not be ordered separately	honeycomb
	accessory for improved safety *can not be ordered separately	anti-slip glass
() -1113	with female 6-pin waterproof connector for DMX * specify cable length to complete order	leader cable
(B))(B))	with male and female 6-pin waterproof connector for DMX * specify cable length to complete order	extension cable

Ordering Information					example: 1913W30(0.5)(220V).0020.4130K.01+A1			
1913W30(0.5)(220V) ·		•	·	+				
product	beam angle		light colour / CCT		finish colour		accessory	
DAN 2.0 500MM 30W	0020 0030 1030 1060	20° 30° 10°×30° 10°×60°	4130K 4140K	RGB+3000K RGB+4000K	01	stainless steel	A1 A2 LC4 EC4	