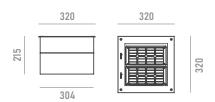


Project:	Date:

## **PRODUCT DATASHEET**

Last information update: May 2023













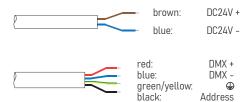






# Wiring

Power input cable OPEN END 500mm DMX input cable MALE connector 500mm DMX output cable FEMALE connector 500mm



# **SONAX SQUARE**

1918W150

Inground LED luminaire for outdoor applications

#### **Technical Features**

Power 150W

Input voltage DC24V (constant voltage)

Insulation class |||

Delivered flux 6.000 lm ±10%

Light distribution type symmetrical / elliptical Beam angle 8°, 15°, 20°, 30° / 15°x60°

Light colour / CCT **RGBW** CRI

Source type LED (4-IN-1)

LED number 16 MacAdam step

Power supply Not included Control DMX512 Protection index IP67 Impact resistance IK10 Walk over yes Drive over yes

Lifetime 50,000 hours Ta=25°C

#### Construction

Aluminum body and recessed box, tempered glass cover, stainless steel trim, polycarbonate optical lenses.

### **Temperature Limits**

from -20°C to +50°C Ambient operating temperature Storage temperature from -40°C to +70°C

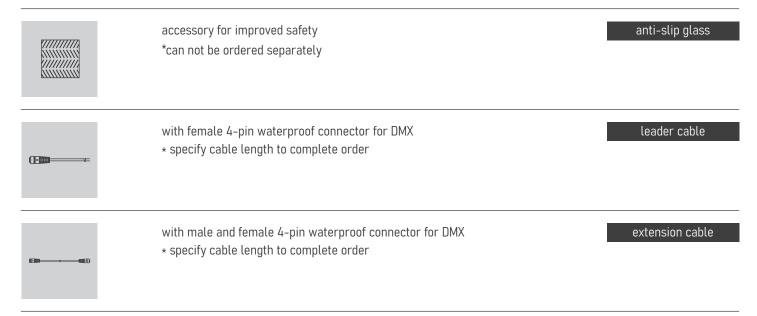
#### Installation

Ground recessed with recessed box.

### **Finish Colours**

Stainless steel (for trim) as standard colour. RAL colours on request.

## **Optional Accessories**



## **Ordering Information**

example: 1918W150.0008.4130K.01+A1 1918W150 · product beam angle light colour / CCT finish colour accessory SONAX SQUARE 8000 8° 4130K RGB+3000K stainless steel anti-slip glass A1 150W 0015 15° 4140K RGB+4000K LC4 leader cable 0020 20° EC4 extension cable 0030 30° 1560 15°x60°

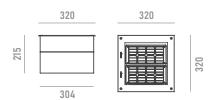


Project:	Date:

### **PRODUCT DATASHEET**

Last information update: May 2023



















## Wiring

Power input cable OPEN END 500mm DMX input cable MALE connector 500mm DMX output cable FEMALE connector 500mm





## **SONAX SQUARE**

1918W150(220V)

Inground LED luminaire for outdoor applications

#### **Technical Features**

Power 150W Input voltage AC100-240V

Insulation class 

Delivered flux 6.000 lm ±10%

Light distribution type symmetrical / elliptical Beam angle 8°, 15°, 20°, 30° / 15°x60°

Light colour / CCT **RGBW** CRI

Source type LED (4-IN-1)

LED number 16 MacAdam step Power supply built-in

Control DMX512 Protection index IP67 Impact resistance IK10 Walk over yes Drive over yes

Lifetime 50,000 hours Ta=25°C

#### Construction

Aluminum body and recessed box, tempered glass cover, stainless steel trim, polycarbonate optical lenses.

### **Temperature Limits**

from -20°C to +50°C Ambient operating temperature Storage temperature from -40°C to +70°C

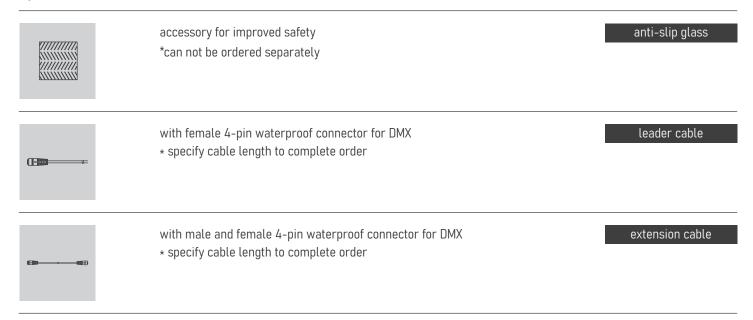
#### Installation

Ground recessed with recessed box.

### **Finish Colours**

Stainless steel (for trim) as standard colour. RAL colours on request.

# **Optional Accessories**



## **Ordering Information**

1918W150(220V) ·

example: 1918W150(220V).0008.4130K.01+A1

product	beam angle	light colour / CCT	finish colour	accessory
SONAX SQUARE 150W	0008       8°         0015       15°         0020       20°         0030       30°         1560       15°x60°	<b>4130K</b> RGB+3000K <b>4140K</b> RGB+4000K	01 stainless steel	A1 anti-slip glass LC4 leader cable EC4 extension cable