
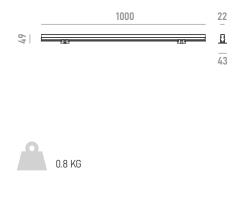


Project:

# **PRODUCT DATASHEET**

Last information update: May 2023

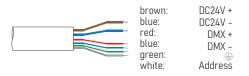






## Wiring

Power/DMX input cable MALE connector 500mm Power/DMX output cable FEMALE connector 500mm



# **UNI-LINE FLAT 1000MM**

2607W15

Architectural linear LED wallwasher for outdoor applications

#### **Technical Features**

Power	15W
Input voltage	DC24V ( constant voltage )
Insulation class	III
Delivered flux	600 lm ±10%
Light distribution type	direct-view
Beam angle	120°
Light colour / CCT	RGB
CRI	-
Source type	LED (3-IN-1)
LED number	60
MacAdam step	-
Power supply	Not included
Control	DMX512
Pixel	10 / meter
Protection index	IP65
Impact resistance	IK05
Lifetime	50,000 hours Ta=25°C

#### Construction

Anodized extruded aluminum body, polycarbonate diffuser.

#### **Temperature Limits**

Ambient operating temperature	from -20°C to +50°C
Storage temperature	from -40°C to +70°C

#### Installation

Surface mounted with bracket (non-adjustable).

### **Finish Colours**

Aluminum as standard colour, RAL colours on request.

# **Optional Accessories**

( <b>[-]]))</b>	with female 6-pin waterproof connector for DMX * specify cable length to complete order	leader cable
(3)	with male and female 6-pin waterproof connector for DMX * specify cable length to complete order	extension cable

Ordering Information			example: 2607W15.0120.4130K.01+LC6	
2607W15 ·		+		
product	beam angle	light colour / CCT	finish colour	accessory
UNI-LINE FLAT 1000MM 15W	<b>0120</b> 120°	31RGB RGB	<b>01</b> aluminum	LC6leader cableEC6extension cable